




COLORADO

COLORAD

Colorado LTZ Crew Cab Pickup shown in Dark Shadow.

COLORADO



## Every Colorado. Every job. Every time.

The Colorado doesn't know "no". It'll take on anything you throw at it anywhere, anytime and won't be outdone, ever. And we're not just talking about the top of the range models. Every Colorado is built tough so no matter which one you choose, you'll get the same powerful 2.8L Duramax diesel engine giving you a 3.5 tonne towing capability, all backed by a 3 year or 100,000 kilometre warranty. With over 21 variants in the Colorado range, you can bet you're going to find one that's just right for you – 4 x 4 or 4 x 2, Single Cab or Crew Cab, Chassis or Pickup. You're more capable in the not to be outdone Holden Colorado.

### Power ahead

#### At the heart of every Colorado beats a big 2.8L Duramax diesel engine.

General Motors turns to the Duramax diesel engine range it developed globally, to power its trucks around the world. With credentials like that and years of proven performance, you know you've got a big engine that'll always perform at its peak. When you're overtaking out on the open road or up a winding hill, you'll feel the difference 147kW of power can make. This engine also delivers 500Nm\* of torque so you get all the low down grunt to pull a heavy trailer or boat. That's just the sort of capability you'll appreciate in tough, super slippery, muddy and steep situations. You know you'll be throwing all kinds of tools, equipment and other gear in the back, but thanks to a 1 tonne payload' your Colorado will drive even better when it's fully loaded.

\*Auto models only. <sup>1</sup>All models except Z71.



## Weekend Warrior

#### When you want to get away, get off the beaten track and get amongst it, your Colorado's your best mate.

It's capable of everything you are, thanks to Holden's DuraGrip system, which delivers more traction, more often. Most utes come fitted with a rear-locking differential, which has to be manually engaged and can't be used on sealed surfaces. DuraGrip transfers power to the wheel that has traction, automatically giving you superior on-road handling and all the capability you need to get dirty.

Roll Over Mitigation uses a variety of vehicle monitoring technology to reduce the risk of ending up with your Colorado on its roof. And Hill Descent Control is a system that cleverly enables your Colorado to crawl down the steepest decline without you having to brake. Every Colorado is loaded with technology like this to make the unaccessible, accessible.









## Tow with more go

#### Stepping up to a bigger boat, bigger caravan or bigger anything isn't going to faze the Colorado one bit.

With impressive 3.5 tonne towing, it won't be beaten. And when you're towing your pride and joy, Trailer Sway Control technology will minimise side-to-side movement, to keep you safer and help prevent potential accidents. There's also Tyre Pressure Monitoring', making sure you have the right tyre pressure for the job. This ensures the Colorado is capable on and off road, whilst towing a heavy load.

\*LTZ and Z71 models only.

## **Big on features**

Take a look inside the Colorado and you'll see it's not to be outdone on the latest technology. Apple CarPlay<sup>®</sup> and Android Auto<sup>®</sup> take the things you like doing with your phone and put them on the colour touch-screen in front of you. You can get directions, make calls, send and receive messages, and listen to music, all in a way that lets you stay focused on the road ahead. That touchscreen is also where you'll find Embedded Sat Nav\* so you can forget about ever getting lost.



Remote Start\* is tech built for purpose. Now you can start your Colorado remotely using your keyfob; great if you want to warm things up before jumping inside on cold winter mornings or cool it down in summer. And to make you even more comfortable, your leather^ seats are heated.

The engineers of the Colorado have thought of everything. There's the premium DuraGuard Spray-on tub liner\* and they've even given you three 12V power outlets to make it easy to run extra lights when you're working late or put air into a biscuit before you jump in the boat.

\*Map updates may be available after the time of purchase of your vehicle. To enquire about the availability of map updates and associated costs, please contact your Holden dealer.

^Standard on Z71 and LTZ 4x4 Crew Cab models.



7:56

MENU

Ŧ

-

15 OTUA 22 S.S.

AIRBAG

۵

32

.2

10

AK

0

228

14

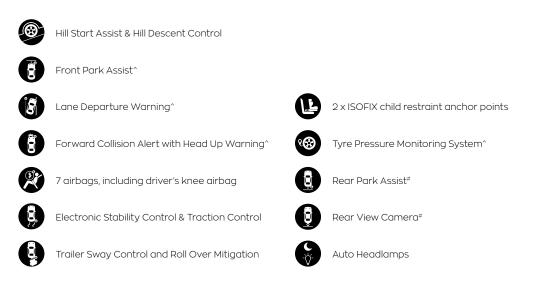
....

## Strong on safety

## When it comes to keeping you safe, the Colorado once again refuses to be outdone.

It's been awarded a 5-star ANCAP safety rating across the entire range, with 7 airbags standard. There's even a driver's knee airbag for your added protection. One of the more advanced safety features is Forward Collision Alert with Head Up Warning'. This uses a digital camera mounted on the windscreen with state-of-the-art image processing to observe and warn you of vehicles stopping ahead. There's also Lane Departure Warning' to alert you when you're drifting out of your lane. Every Colorado gives you more peace of mind with two ISOFIX anchorage points to keep young ones safe. And when you're parking, a rear camera<sup>#</sup> and parking sensors<sup>#</sup> will help keep your Colorado looking as good as new for longer – just the way you want it.





^LTZ and Z71 models only. #Standard on pickup models only.



### Accessories



#### Not to be outdone on accessories.

Just like your new Colorado, Holden Genuine Accessories are designed, engineered and tested for Australasian conditions, so you know they're not just going to make you look more stylish, they're also fully integrated to add to the capability and safety of your Colorado. They're the only accessories tested to Holden's highest quality standards, meeting and often exceeding all relevant Australasian regulations. And, of course, only Holden Genuine Accessories are supported by Holden's vast nationwide Dealer network. Whether it's for work or play, you'll find all the accessories you need to take your Colorado to the next level.

Warn® Winch



Rear Steel Step, Colorado Decal and Towing Package





Tub liner

**Bash Plate** 



## LS/LT

Colorado LS is the no-nonsense ute that's tough and rugged for everyday use, with all the standard features you need to make hard work seem easy. But this is a vehicle that gives you much more than power and performance. With ISOFIX child restraint anchor points in the back and unexpected technology, including Apple CarPlay® and Android Auto®, the Colorado LS is all about enhancing your lifestyle. It makes driving a ute more enjoyable without compromising its versatility.



Colorado LS Crew Cab Pickup shown in Summit White (left). Colorado LT Crew Cab Pickup shown in Power Blue (right).

#### Standard across the range

- 2.8L Duramax turbo diesel engine (147kW)
- 6-speed automatic transmission
- Optional 6-speed manual transmission
- Holden MyLink infotainment system with Apple CarPlay<sup>®</sup> and Android Auto<sup>®</sup>
- 7" colour touch-screen
- 6-speaker audio system (Crew Cab only)
- USB input with iPod connectivity
- 7 airbags
- Electric power steering
- Leather wrap steering wheel
- LED DRLs

#### LT with additional features to the LS

- 17" alloy wheels (5)
- Digital Radio (DAB+)
- Carpet interior flooring
- Tailgate lock

- Remote window activation
- Rear Park Assist<sup>#</sup>
- Rear View Camera#
- Hill Start Assist
- Electronic Stability Control
- Hill Descent Control
- Body-coloured exterior mirrors with side turn signal
- Power adjustable exterior mirrors
- Vinyl floor (Single & Crew Cab only)
- Rear ventilation duct (Crew Cab only)
- DuraGrip system featuring Helical Limited Slip Differential (LSD)
- Full-size spare wheel
- Front fog lights
- Side steps

\*Standard on pickup models only.

Colorado LTZ takes lifestyle vehicles to a whole new level. Here, Apple CarPlay<sup>®</sup> and Android Auto<sup>®</sup> technology is enhanced with safety features like Forward Collision Alert with Head Up Warning and Lane Departure Warning to ensure your safety is the top priority. The Colorado LTZ also gives you the convenience of Remote Engine Start<sup>+</sup> and a more refined interior with leather as standard, an 8-inch colour touch-screen and Embedded Sat Nav<sup>\*</sup>. On the outside, 18-inch alloy wheels and an alloy sports bar complete the stylish look. With 3.5 tonne towing and 500Nm<sup>+</sup> of torque this is all the power you need, combined with all the features you want to get the most out of life.



#### Additional features to the LS

- Holden MyLink infotainment system with:
- 8″ colour touch-screen
- Embedded Satellite Navigation\*
- Embedded Voice Recognition
- 7-speaker premium audio system (Crew Cab only)
- 18" alloy wheels (5)
- Remote Engine Start+
- Front Park Assist
- Digital Radio (DAB+)
- Forward Collision Alert with Head Up Warning
- Lane Departure Warning
- Tyre Pressure
   Monitoring System
- Electrochromatic rear view mirror
- Heated exterior mirrors
- DuraGuard Spray-on tub liner (pickup models only)
- Power folding exterior mirrors

- Rain-sensing wipers
- LED tail lights
- Soft tonneau cover
- Alloy sports bar
- Electronic climate control
- Chrome exterior mirrors with side turn signal
- Chrome exterior and interior door handles
- 6-way electric adjustable driver's seat
- Optional leather-appointed seat trim with heated front seats°
- Rear Privacy Glass (available on Crew Cab only)
- Carpet interior flooring
- Front fog lamps
- Side steps
- Tailgate lock

\* Map updates may be available after the time of purchase of your vehicle. To enquire about the availability of map updates and associated costs, please contact your Holden dealer.

<sup>+</sup> Auto models only. ° Available at additional cost.

It doesn't get any better than this top-of-the-range Colorado Z71. This is the ultimate Colorado, with the convenience of Apple CarPlay® and Android Auto®, Embedded Sat Nav\* and Remote Engine Start,<sup>+</sup> plus the safety of Forward Collision Alert with Head Up Warning. You'll also appreciate heated front leather seats and stylish Arsenal Grey metallic 18-inch alloy wheels, together with a Sailplane sports bar and integrated nudge bar. The Colorado Z71 looks as good as it drives, with style and performance credentials that ensure it's in a class of its own.

#### Additional features to the LTZ

- 18" Arsenal Grey metallic wheels (5)
- Z71 embroidered front seat headrests
- Sailplane sports bar & side rails with Z71 graphics
- Unique soft tonneau cover
- Gloss Black exterior door handles & exterior mirrors
- Black tailgate handle
- Black body side mouldings
- Z71 hood decals

Z71 does not include heated mirrors. + Auto models only.

\*Map updates may be available after the time of purchase of your vehicle. To enquire about the availability of map updates and associated costs, please contact your Holden dealer.

- Roof rails
- Unique front fascia with integrated nudge bar
- Gloss black front grille
- Fender flares (F & R) black
- Underbody protection (Stage 1)
- Soft drop tailgate





All models fitted with Holden Genuine Accessory Packs. Australian model shown. LED light bar not available in New Zealand. 2

0

30

COLORADO

3

COLORADO

6655555566

COLORADO

(5)

38.



## Features

|   | 4X2                      |                       |        |        | 4X4                      |                         |        |                        |        |        |        |        |
|---|--------------------------|-----------------------|--------|--------|--------------------------|-------------------------|--------|------------------------|--------|--------|--------|--------|
|   | Single<br>Cab<br>chassis | Crew<br>Cab<br>Pickup | Pickup | Pickup | Single<br>Cab<br>chassis | Space<br>Cab<br>chassis | Pickup | Crew<br>Cab<br>chassis | Pickup | Pickup | Pickup | Pickup |
|   | LS                       | LS                    | LT     | LTZ    | LS                       | LS                      | LTZ    | LS                     | LS     | LT     | LTZ    | Z71    |
| Engine and transmission   |                          |                       |        |        |                          |                         |        |                        |        |        |        |        |
| 2.8L 4-cylinder Duramax turbo diesel engine   | •                        | •                     |        | •      | •                        | •                       | •      | •                      |        |        |        |        |
| 6-speed manual transmission   | •                        | •                     |        | •      | •                        | •                       |        | •                      |        |        |        |        |
| 6-speed automatic transmission with active select   | 0                        | 0                     | 0      | 0      | 0                        | 0                       | 0      | 0                      | 0      | 0      | 0      | 0      |
| Shift on the fly 4WD  |                          |                       |        |        | •                        | •                       |        | •                      |        |        |        | •      |
| DuraGrip system including Helical Limited Slip Differential (LSD)   | •                        | •                     |        | •      | •                        | •                       |        | •                      |        |        |        |        |
| Engine sump guard   | •                        | •                     |        | •      | •                        | •                       | •      | •                      |        |        |        | •      |
| Underbody protection (Stage 1)  |                          |                       |        |        |                          |                         |        |                        |        |        |        | •      |
| Safety and handling   |                          |                       |        |        |                          |                         |        |                        |        |        |        |        |
| Forward Collision Alert (FCA)   |                          |                       |        | ٠      |                          |                         | •      |                        |        |        | ٠      | •      |
| Lane Departure Warning (LDW)  |                          |                       |        | ٠      |                          |                         | •      |                        |        |        | ٠      |        |
| Front airbags for driver and front passenger  | •                        | •                     | •      | •      | •                        | •                       | •      | •                      | •      | •      | •      | •      |
| Front seat side impact airbags  | •                        | •                     | •      | •      | •                        | •                       | •      | •                      | •      | •      | •      | •      |
| Full length side curtain airbags  | •                        |                       |        |        | •                        | •                       | •      | •                      | ٠      | ٠      |        | •      |
| Driver's knee airbag  | •                        | •                     |        |        | •                        | •                       |        | •                      | ٠      | ٠      |        | •      |
| Front disc brakes   | •                        | •                     |        |        | •                        | •                       |        | •                      | ٠      | ٠      |        | •      |
| Tyre pressure monitoring / indicator  |                          |                       |        | •      |                          |                         |        |                        |        |        | ٠      | •      |
| High ride height  | •                        | •                     |        |        | •                        | •                       | •      | •                      |        | •      |        | •      |
| Independent double wishbone, coil spring front suspension   | •                        | •                     | •      | •      | •                        | •                       | •      | •                      | •      | •      | •      | •      |
| Leaf spring rear suspension   | •                        | •                     |        | •      | •                        | •                       | •      | •                      |        |        |        | •      |
| Electronic Stability Control (ESC) incorporating:<br>- Anti-lock Braking System (ABS)<br>- Electronic Brakeforce Distribution (EBD)<br>- Roll Over Mitigation (ROM)<br>- Traction Control System (TCS)<br>- Hill Start Assist (HSA)<br>- Trailer Sway Control (TSC)<br>- Hill Descent Control (HDC) | •                        | •                     | ٠      | ٠      | •                        | ٠                       | ٠      | ٠                      | ٠      | ٠      | ٠      | ٠      |
| Guard frame window protector  |                          | •                     | •      |        |                          |                         |        |                        | •      | •      |        |        |
| Electric Power Steering (EPS)   | •                        | •                     |        | •      | •                        | •                       | •      | •                      |        |        |        | •      |
| Front seatbelt sash height adjust   | •                        | •                     | ٠      | ٠      | •                        | •                       | •      | •                      | ٠      | •      | ٠      | •      |
| Rear 3-point lap sash seatbelts   |                          | •                     | ٠      | ٠      |                          | •                       | •      | •                      | ٠      | •      | ٠      | •      |
| Automatic Locking Retractor (ALR) – rear seat   |                          | •                     | ٠      | ٠      |                          |                         |        | •                      | •      | •      | ٠      | •      |
| Driver and front passenger seatbelt warning lamp and tone   | •                        | •                     | ٠      | ٠      | •                        | •                       | •      | •                      | •      | •      | ٠      | •      |
| Rear seat seatbelt warning reminder   |                          | •                     | ٠      | ٠      |                          |                         |        | •                      | •      | •      | ٠      | •      |
| Rear seat child restraint anchor points (3)   |                          | •                     | •      | •      |                          |                         |        | •                      | •      | •      | •      | •      |
| ISOFIX child restraint anchor points  |                          | •                     | ٠      | ٠      |                          |                         |        | •                      | ٠      | •      | ٠      | •      |
| Security  |                          |                       |        |        |                          |                         |        |                        |        | -      |        |        |
| Alarm   | •                        | •                     | •      | •      | •                        | •                       | •      | •                      | •      | •      | •      | •      |
| Remote keyless entry  | •                        | •                     | ٠      | ٠      | •                        | •                       | •      | •                      | •      | •      | ٠      | •      |
| Tailgate lock   |                          |                       | ٠      | ٠      |                          |                         | •      |                        |        | •      | ٠      | •      |
| Engine immobiliser  | •                        | •                     | ٠      | •      | •                        | •                       | •      | •                      | •      | •      | ٠      | •      |
| Flip keys (2)   | •                        | •                     | •      | •      | •                        | •                       | •      | •                      | •      | •      |        | •      |
| Wheels  |                          |                       |        |        |                          |                         |        |                        |        |        |        |        |
| 16" × 6.5" steel wheel 245/70 R16 111S HT tyre  | •                        | •                     |        |        | •                        | •                       |        | •                      | ٠      |        |        |        |
| 17" × 7" alloy wheel 255/65 R17 110S HT tyre  |                          |                       | ٠      |        |                          |                         |        |                        |        | ٠      |        |        |
| 18" × 7.5" alloy wheel 265/60 R18 110T HT tyre  |                          |                       |        | ٠      |                          |                         | •      |                        |        |        | ٠      |        |
| 18" $\times$ 7.5" alloy wheel Arsenal Grey 265/60 R18 110T HT tyre  |                          |                       |        |        |                          |                         |        |                        |        |        |        | •      |
| Full size spare wheel   | •                        | •                     | ٠      | •      | •                        | •                       | •      | •                      | ٠      | •      | •      | •      |
| Lighting  |                          |                       |        |        |                          |                         |        |                        |        |        |        |        |
| LED Daytime running lamps   | •                        | •                     | ٠      | ٠      | •                        | •                       | •      | •                      | ٠      | ٠      | ٠      | •      |
| Automatic on/off headlights   | •                        | •                     | •      | ٠      | •                        | •                       | •      | •                      | ٠      | ٠      | •      | •      |
| Halogen reflector headlights  | •                        | •                     | ٠      | ٠      | ٠                        | •                       | •      | •                      | ٠      | ٠      | ٠      | •      |
| Forced on headlamps   | 0                        | 0                     | 0      | 0      | 0                        | 0                       | 0      | 0                      | 0      | 0      | 0      | 0      |
| Manual levelling headlights   |                          |                       |        | ٠      |                          |                         | •      |                        |        |        | ۰      | ٠      |
| Chrome headlamp bezel   |                          |                       |        | ٠      |                          |                         | •      |                        |        |        | ٠      | •      |
| LED tail lights   |                          |                       |        | ٠      |                          |                         | •      |                        |        |        | ٠      | •      |
| Front fog lamps   |                          |                       | ٠      | •      |                          |                         | •      |                        |        | ٠      | •      | •      |

|  |                          | 4                     | X2     |        |                          |                         |        | 4                      | X4     |        |          |        |
|--|--------------------------|-----------------------|--------|--------|--------------------------|-------------------------|--------|------------------------|--------|--------|----------|--------|
|  | Single<br>Cab<br>chassis | Crew<br>Cab<br>Pickup | Pickup | Pickup | Single<br>Cab<br>chassis | Space<br>Cab<br>chassis | Pickup | Crew<br>Cab<br>chassis | Pickup | Pickup | Pickup   | Pickup |
|  | LS                       | LS                    | LT     | LTZ    | LS                       | LS                      | LTZ    | LS                     | LS     | LT     | LTZ      | Z71    |
| Exterior   |                          |                       |        |        |                          |                         |        |                        |        |        |          |        |
| Tow hook - front (2)                                       | •                        | •                     | •      | •      | •                        | •                       | •      | •                      | •      | ٠      | ٠        | •      |
| Front and rear mudflaps                                    | •                        | •                     | •      | •      | •                        | •                       | •      | •                      | •      | ٠      | ٠        | •      |
| Body-coloured exterior door handles                        | •                        | •                     | •      |        | •                        | •                       |        | •                      | •      | ٠      |          |        |
| Body-coloured exterior door handles with chrome strip      |                          |                       |        |        |                          |                         | •      |                        |        |        | •        |        |
| Black exterior door handles                                |                          |                       |        |        |                          |                         |        |                        |        |        |          | •      |
| Body-coloured exterior mirrors                             | •                        | •                     | •      |        | •                        | •                       |        | •                      | •      | •      |          |        |
| Chrome exterior mirrors                                    |                          |                       |        | •      |                          |                         | •      |                        |        |        | ٠        |        |
| Black exterior mirrors                                     |                          |                       |        |        |                          |                         |        |                        |        |        |          | •      |
| Black body side beltline moulding                          | •                        | •                     | •      | •      | •                        | •                       | •      | •                      | •      | •      | ٠        | •      |
| Integrated nudge bar                                       |                          |                       |        |        |                          |                         |        |                        |        |        |          | •      |
| Body coloured front bumper                                 | •                        | •                     | •      | •      | •                        | •                       | •      | •                      | •      | •      | •        | •      |
| Black rear bumper  |                          |                       |        |        |                          |                         |        |                        |        | •      |          |        |
| Chrome rear bumper   |                          |                       |        |        |                          |                         |        |                        |        |        |          |        |
| Front grille surround - chrome                             |                          |                       |        | •      | •                        |                         | •      |                        | •      |        |          |        |
| Front grille surround - black                              | A                        | A                     | A      | A      | A                        | A                       | A      | A                      | A      | A      |          |        |
|  | A                        | A                     | A      | •      | A                        | A                       | A      | A                      | A      | A      | A        |        |
| Front grille chrome fins (radiator)                        |                          |                       |        | •      |                          |                         |        |                        |        |        | •        | _      |
| Front grille gloss black fins (radiator)                   |                          |                       |        |        |                          |                         |        |                        |        |        |          | •      |
| Chrome tailgate handle                                     |                          |                       |        | •      |                          |                         | •      |                        |        |        | •        |        |
| Black tailgate handle                                      |                          | •                     | •      |        |                          |                         |        |                        | •      | •      |          | •      |
| Soft tonneau cover   |                          |                       |        | •      |                          |                         | •      |                        |        |        | ٠        |        |
| Soft tonneau cover Z71                                     |                          |                       |        |        |                          |                         |        |                        |        |        |          | •      |
| Alloy sports bar   |                          |                       |        | •      |                          |                         | •      |                        |        |        | •        |        |
| Sailplane sports bar and side rails                        |                          |                       |        |        |                          |                         |        |                        |        |        |          | •      |
| Side steps   |                          |                       | •      | •      |                          |                         | •      |                        |        | •      | ٠        | •      |
| Black body side mouldings                                  | •                        | •                     |        |        | •                        | •                       | •      | •                      | •      | •      |          | •      |
| Roof rails   |                          |                       |        |        |                          |                         |        |                        |        |        |          | •      |
| Decal package Z71: Sports bar, tailgate and bonnet         |                          |                       |        |        |                          |                         |        |                        |        |        |          | •      |
| Rear privacy glass   |                          |                       |        |        |                          |                         |        |                        |        |        | •        |        |
| Extended sports bar - black                                |                          | A                     | А      | A      |                          |                         | А      |                        | А      | ٨      | -        | A      |
| Fender flares (F & R) - black                              |                          | A                     | A      | A      |                          |                         | A      |                        | A      | A      | A        |        |
| Rear decal   |                          | A                     | A      | A      |                          |                         | A      |                        | A      | A      | <u>,</u> | -      |
| Towing package   | A                        | A                     | A      | A      | A                        | A                       |        | A                      |        | A      |          | A      |
|  | ^                        | A                     | A<br>A | A      | A                        | ~                       | A      | ~                      | A      | A<br>A | ~        |        |
| Soft drop tailgate   |                          | A                     | A      | A      |                          |                         | A      |                        | A      | A      | A        |        |
| Driver   |                          |                       |        |        |                          |                         |        |                        |        |        |          |        |
| Remote Engine Start*                                       |                          |                       | _      |        |                          |                         |        |                        |        | _      |          |        |
| Bluetooth® connectivity                                    | •                        | •                     | •      | •      | •                        | •                       | •      | •                      | •      | •      |          | •      |
| Electronic cruise control                                  | •                        | •                     | •      | •      | •                        | •                       | •      | •                      | •      | •      | •        | •      |
| Driver's foot rest   | •                        | •                     | •      | •      | •                        | •                       | •      | •                      | •      | •      | •        | •      |
| Rear View Camera   | A                        | •                     | •      | •      | A                        | A                       | •      | A                      | •      | •      | •        | •      |
| Wiring provisions for Rear View Camera                     | •                        |                       |        |        | •                        | •                       |        | •                      |        |        |          |        |
| Rear Park Assist   |                          | •                     | •      | •      |                          |                         | •      |                        | •      | •      | •        | •      |
| Front Park Assist  |                          |                       |        | •      |                          |                         | •      |                        |        |        | •        | •      |
| Enhanced multifunction display: vehicle information menu,  |                          |                       |        |        |                          |                         |        |                        |        |        |          |        |
| trip information menu, fuel economy menu, warning/messages |                          |                       | -      |        |                          | -                       |        | -                      |        | -      | Ŭ        |        |
| Power adjustable exterior mirrors                          | •                        | •                     | •      | •      | •                        | ٠                       | •      | •                      | ٠      | •      | ٠        | •      |
| Power folding exterior mirrors                             |                          |                       |        | •      |                          |                         | •      |                        |        |        | ٠        | •      |
| Heated exterior mirrors                                    |                          |                       |        | •      |                          |                         | •      |                        |        |        | •        |        |
| Electrochromatic (light sensitive) rear view mirror        |                          |                       |        | •      |                          |                         | •      |                        |        |        | ٠        | •      |
| Steering wheel height adjust                               | •                        | •                     | •      | •      | •                        | •                       | •      | •                      | •      | •      | ٠        | •      |
| Multifunction steering wheel controls featuring:           | •                        | •                     | •      | •      | •                        | •                       | •      | •                      | •      | •      | ٠        | •      |
| - Bluetooth®   |                          |                       |        |        |                          |                         |        |                        |        |        |          |        |
| - Cruise control   |                          |                       |        |        |                          |                         |        |                        |        |        |          |        |
| - Audio controls   |                          |                       |        |        |                          |                         |        |                        |        |        |          |        |
| Leather wrap steering wheel                                | •                        | •                     | •      |        | •                        | •                       |        | •                      | •      | •      | •        | •      |
| Premium gear knob (manual)                                 |                          |                       |        |        |                          |                         |        |                        |        |        |          | •      |
| Chrome gear selector (automatic)                           |                          |                       |        |        |                          |                         |        |                        |        |        |          | •      |
| Variable intermittent wipers                               | •                        |                       |        |        |                          |                         |        |                        |        |        |          |        |
| Rain sensing wipers  |                          | -                     | -      |        |                          |                         |        |                        | -      | -      |          | •      |
| Rain sensing wipers<br>Rear window demister                |                          |                       |        |        |                          |                         |        |                        |        |        |          |        |
| Real WINDOW GEITISTER                                      |                          | -                     | -      | -      |                          | -                       | -      | -                      | -      |        | -        | -      |

Standard
 Optional
 A Optional accessory (dealer fit)
 + Auto models only

## Features

|  |                          | 4                     | IX2                                     |   |   |   |   | 4                      | X4     |        |        |        |
|--|--------------------------|-----------------------|---|---|---|---|---|------------------------|--------|--------|--------|--------|
|  | Single<br>Cab<br>chassis | Crew<br>Cab<br>Pickup | Pickup                                  | Pickup                                  | Single<br>Cab<br>chassis                | Space<br>Cab<br>chassis                 | Pickup                                  | Crew<br>Cab<br>chassis | Pickup | Pickup | Pickup | Pickup |
|  | LS                       | LS                    | LT                                      | LTZ                                     | LS                                      | LS                                      | LTZ                                     | LS                     | LS     | LT     | LTZ    | Z71    |
| Entertainment  |                          |                       |   |   |   |   |   |                        |        |        |        |        |
| Phone projection featuring Apple CarPlay® and Android Auto®  | •                        |                       | •                                       | •                                       | •                                       | •                                       | •                                       | •                      |        |        | •      |        |
| MyLink infotainment system with 7" touch-screen              | •                        |                       | •                                       |   | •                                       | •                                       |   | •                      |        |        |        |        |
| MyLink infotainment system with 8" touch-screen              |                          |                       |   | •                                       |   |   | •                                       |                        |        |        | •      | •      |
| Digital Radio (DAB+)   |                          |                       | •                                       |   |   |   | •                                       |                        |        |        | •      | •      |
| Embedded satellite navigation*                               |                          |                       |   |   |   |   | •                                       |                        |        |        | •      | •      |
| Speaker: quantity  | 2                        | 6                     | 6                                       | 7                                       | 2                                       | 4                                       | 4                                       | 6                      | 6      | 6      | 7      | 7      |
| Steering wheel mounted audio controls                        | •                        |                       | •                                       | •                                       | •                                       | •                                       | •                                       | •                      |        |        | •      | •      |
| USB input with iPod® connectivity                            | •                        |                       | •                                       | •                                       | •                                       | •                                       | •                                       | •                      |        |        | •      | •      |
| Auxiliary input  | •                        |                       | •                                       |   | •                                       | •                                       | •                                       | •                      |        |        | •      |        |
| Roof-mounted antenna   | •                        |                       | •                                       |   |   |   | •                                       | •                      |        |        |        |        |
| Seating  |                          |                       |   |   | -                                       |   |   |                        |        |        |        |        |
| Cloth seat trim  |                          |                       |   |   |   |   |   |                        |        |        |        |        |
| Leather-appointed seat trim                                  |                          | · ·                   | , i i i i i i i i i i i i i i i i i i i | , i i i i i i i i i i i i i i i i i i i | , i i i i i i i i i i i i i i i i i i i | , i i i i i i i i i i i i i i i i i i i | , i i i i i i i i i i i i i i i i i i i | Ť                      | -      | Ť      | ۵<br>۵ |        |
| Front heated seats (paired with leather-appointed seat trim) |                          |                       |   |   |   |   |   |                        |        |        |        |        |
| Front heated seats (paired with leather appointed seat thin) |                          |                       |   |   |   |   |   |                        |        |        |        |        |
| Embroidered front headrests Z71                              | -                        |                       |   |   |   |   |   |                        |        |        |        |        |
|  |                          |                       |   |   |   |   |   |                        |        |        |        |        |
| 6-way adjustable driver's seat                               | •                        |                       | •                                       |   | •                                       | •                                       |   | •                      |        |        |        |        |
| 6-way electric adjustable driver's seat                      |                          |                       |   | •                                       |   |   | •                                       |                        |        |        | •      | •      |
| 4-way adjustable front passenger seat                        | •                        |                       |   |   | •                                       | •                                       | •                                       |                        |        |        |        |        |
| 6-way adjustable front passenger seat                        |                          | •                     | •                                       | •                                       |   |   |   | •                      | •      | •      | •      | •      |
| Two rear folding jump seats                                  |                          |                       |   |   |   | •                                       | •                                       |                        |        |        |        |        |
| Head restraints - driver and front passenger                 | •                        | •                     | •                                       | •                                       | •                                       | •                                       | •                                       | •                      | ٠      | •      | •      | •      |
| Head restraints - 3 rear passengers                          |                          | •                     | •                                       | •                                       |   |   |   | •                      | •      | •      | •      | ٠      |
| Rear seat centre armrest                                     |                          | •                     | •                                       | •                                       |   |   |   | •                      | •      | •      | •      | •      |
| Cabin comfort  |                          |                       |   |   |   |   |   |                        |        |        |        |        |
| Air conditioning with pollen filter                          | •                        | •                     | •                                       | •                                       | •                                       | ٠                                       | ٠                                       | •                      | ٠      | •      | •      | ۰      |
| Electronic climate control                                   |                          |                       |   | •                                       |   |   | ٠                                       |                        |        |        | •      | •      |
| Rear floor ventilation ducts                                 |                          | •                     | •                                       | •                                       |   |   |   | •                      | •      | •      | •      | •      |
| Power windows, with express driver and passenger up and down | •                        | •                     | •                                       | •                                       | •                                       | •                                       | ٠                                       | •                      | •      | •      | •      | •      |
| Power windows, with express rear passenger up and down       |                          | •                     | •                                       | •                                       |   |   |   | •                      | •      | •      | •      | •      |
| Remote window activation via keyfob                          | •                        | •                     | •                                       | •                                       | •                                       | •                                       | ٠                                       | •                      |        |        | •      | •      |
| Dual front reading lamps                                     | •                        | •                     | •                                       |   | •                                       | •                                       | •                                       | •                      |        |        | •      | •      |
| Centre dome lamp   | •                        |                       | •                                       | •                                       | •                                       | •                                       | ٠                                       | •                      |        |        | •      | •      |
| Two 12 volt power outlets in centre dash                     | •                        |                       | •                                       | •                                       | •                                       | •                                       | ٠                                       | •                      |        |        | •      | •      |
| 12 volt power outlet in rear of centre console               |                          |                       | •                                       |   |   |   |   | •                      |        |        |        |        |
| Vanity mirror on front passenger sunvisor with cover         | •                        |                       | •                                       |   | •                                       | •                                       | •                                       | •                      |        |        |        | •      |
| Jet black instrument panel with dark ash grey stitch         | •                        |                       | •                                       | •                                       | •                                       | •                                       | •                                       | •                      |        |        | •      | •      |
| Chrome interior door handles                                 |                          |                       |   |   |   |   | •                                       |                        |        |        | •      |        |
| Aluminium door insert - natural                              | •                        |                       | •                                       |   | •                                       | •                                       |   | •                      |        |        |        |        |
| Aluminium door insert - brushed                              |                          |                       |   |   |   |   |   |                        |        |        |        |        |
| Driver and front passenger pillar assist handle              | •                        |                       | •                                       |   |   |   | •                                       | •                      |        |        |        |        |
| Front passenger overhead assist handle                       |                          |                       |   |   |   |   |   |                        |        |        |        |        |
| Rear passenger overhead assist handles with coat hooks       |                          |                       |   |   |   |   |   |                        |        |        |        |        |
| Floor covering - vinyl                                       |                          |                       | -                                       | -                                       |   |   |   |                        |        | -      | -      | -      |
| Floor covering - carpet                                      | •                        | · ·                   |   |   | , i i i i i i i i i i i i i i i i i i i |   |   | Ť                      | -      |        |        |        |
| Storage and cargo  |                          |                       |   |   |   | -                                       |   |                        |        |        |        |        |
| Front dual cup holders in centre console                     |                          |                       |   |   |   |   |   |                        |        |        |        |        |
| Door pockets with integrated bottle storage                  |                          |                       |   |   |   |   |   |                        |        |        |        |        |
|  | •                        |                       |   |   |   |   |   |                        |        |        | -      |        |
| Front seat cushion pocket driver and passenger               |                          |                       |   |   |   |   |   |                        |        |        |        |        |
| Driver and front passenger seat back pocket                  |                          |                       |   |   |   |   | •                                       |                        |        |        |        |        |
| Rear seats with 60/40 split fold base and under seat storage |                          | •                     | •                                       | •                                       |   |   |   | •                      | •      | •      | •      | •      |
| Coat hooks (2)   |                          | •                     | •                                       | •                                       |   |   |   | •                      | •      | •      | •      | •      |
| DuraGuard Spray-on tub liner                                 |                          |                       |   | •                                       |   |   | •                                       |                        |        |        | •      | ٠      |
| Roof console – sunglass holder and dual reading lamps        |                          |                       |   | •                                       |   |   | ٠                                       |                        |        |        | •      | ٠      |
| Tie down points (4)  |                          | •                     | •                                       | •                                       |   |   | •                                       |                        | •      | •      | •      | •      |

• Standard • Optional A Optional accessory (dealer fit)

\*Map updates may be available after the time of purchase of your vehicle. To enquire about the availability of map updates and associated costs, please contact your Holden dealer.

## Tech specs

|                                    | 2.8L Duramax Diesel                  |  |   |
|------------------------------------|--------------------------------------|--|---|
| Engine                             | 2.8L double overhead cam 4-cyli      | nder common rail injection Duramax Di  | esel with 4 valves per cylinder   |
| Capacity (cc)                      | 2776                                 |  |   |
| Compression ratio                  | 16:5:1                               |  |   |
| Bore × stroke (mm)                 | 94 × 100                             |  |   |
| Maximum power (ECE, kW)*           | 147 @ 3600rpm                        |  |   |
| Maximum torque (ECE, Nm)*          | 440 @ 2000rpm - manual               | 500 @ 2  | 2000rpm – automatic   |
| Gear ratios                        | 6-speed manual                       | 6-speed  | automatic   |
| 1st                                | 4.02                                 | 4.06   |   |
| 2nd                                | 2.21                                 | 2.37   |   |
| 3rd                                | 1.46                                 | 1.55   |   |
| 4th                                | 1                                    | 1.16   |   |
| 5th                                | 0.76                                 | 0.85   |   |
| 6th                                | 0.59                                 | 0.67   |   |
| Reverse                            | 3.63                                 | 3.2  |   |
| Final drive ratio                  | 4.11                                 | 3.42   |   |
| Transfer case ratio (4x4 only)     |                                      |  |   |
| Low range                          | 2.62 : 1                             |  |   |
| High range                         | 1:1                                  |  |   |
| Fuel tank capacity (L)             | 76                                   |  |   |
| Fuel                               | Diesel                               |  |   |
| Electronic Stability Control (ESC) |                                      | System (ABS), Electronic Brakeforce Dis<br>sist (HSA), Trailer Sway Control (TSC) ar | tribution (EBD), Traction Control System (TCS),<br>nd Roll Over Mitigation (ROM)                                      |
| Brakes                             | Front disc, rear drum brakes         |  |   |
| Front diameter (mm)                | 300                                  |  |   |
| Rear diameter (mm)                 | 295                                  |  |   |
| Track: Front and rear (mm)         | 1570                                 |  |   |
| Turning circle (kerb to kerb, m)   | 12.7                                 |  |   |
| 4x4 system                         | Electronic select shift on the fly 4 | 4x4, 2-speed transfer case (4x4 models   | only)   |
| Suspension                         | Independent double wishbone, co      | oil spring front suspension, leaf spring r   | ear suspension  |
| Steering                           | Electric Power Steering (EPS)        |  |   |
| Service                            | and then every 15,000km or 12 n      |  | at 15,000km or 12 months (whichever occurs first<br>e last service. Additional services may be required<br>Handbook). |
| Angles                             | Approach angle (°)                   | Departure angle (°)  | Ramp breakover angle (°)  |
| LTZ 4x4 Crew Cab pickup            | 28.3                                 | 23.1#  | 22.1"   |
| Wading depth (mm)                  | 4x2                                  | 4x   | (4  |
| - • • •                            | 600                                  | 60   |   |

\*Maximum figures as per ECE regulations. ^At kerb mass. \*Pickup variants only.

# Body styles and weights

|                                |          |                    | 4x2          |                    | 4x4                 |                    |                    |                    |  |
|--------------------------------|----------|--------------------|--------------|--------------------|---------------------|--------------------|--------------------|--------------------|--|
|                                |          | 2.8L Du            | ramax Diesel |                    | 2.8L Duramax Diesel |                    |                    |                    |  |
| Gross Combined Mass (GCM) (kg) | 6000     |                    |              |                    | 6000                |                    |                    |                    |  |
| Gross Vehicle Mass (GVM) (kg)  | 3150     |                    |              |                    | 3150                |                    |                    |                    |  |
| Curb Mass (kg) / Payload (kg)* | Chassis* |                    | Pickup       |                    | Chassis+            |                    | Pickup             |                    |  |
| Single Cab                     | Man      | Auto               | Man          | Auto               | Man                 | Auto               | Man                | Auto               |  |
| LS                             |          | <b>1663 /</b> 1487 |              |                    | <b>1770 /</b> 1380  | 1763 / 1387        |                    |                    |  |
| Space Cab                      |          |                    |              |                    |                     |                    |                    |                    |  |
| LS                             |          |                    |              |                    |                     | <b>1856 /</b> 1294 |                    |                    |  |
| LTZ                            |          |                    |              |                    |                     |                    |                    | 2077 / 1073        |  |
| Crew Cab                       |          |                    |              |                    |                     |                    |                    |                    |  |
| LS                             |          | <b>1824 /</b> 1326 |              | <b>1968 /</b> 1182 | 1927 / 1223         | <b>1920 /</b> 1230 | 2072 / 1078        | 2065 / 1085        |  |
| LT                             |          |                    |              | 2005 / 1145        |                     |                    | <b>2109 /</b> 1041 | <b>2102 /</b> 1048 |  |
| LTZ                            |          |                    |              | 2036 / 1114        |                     | 2163 / 987         | <b>2144 /</b> 1006 | 2137 / 1013        |  |
| Z71                            |          |                    |              |                    |                     |                    | 2170 / 980         | 2163 / 987         |  |
| Towing Mass* (kg)              |          |                    |              |                    |                     |                    |                    |                    |  |
| Braked                         | 3500     |                    |              |                    | 3500                |                    |                    |                    |  |
| Unbraked                       | 750      |                    |              |                    | 750                 |                    |                    |                    |  |
| Max tow ball load (kg)^        | 350      |                    |              |                    | 350                 |                    |                    |                    |  |
| Axle load limits               |          |                    |              |                    |                     |                    |                    |                    |  |
| Front                          | 1450     |                    |              |                    | 1450                |                    |                    |                    |  |
| Rear                           | 1850     |                    |              |                    | 1850                |                    |                    |                    |  |

| Single Cab | 4x2 | 4x4 | Space Cab | 4x2 | 4x4 | Crew Cab | 4x2         | 4x4              |
|------------|-----|-----|-----------|-----|-----|----------|-------------|------------------|
| Chassis    | LS  | LS  | Chassis   | -   | LS  | Chassis  | LS          | LS               |
|            |     |     | Pickup    | -   | LTZ | Pickup   | LS, LT, LTZ | LS, LT, LTZ, Z71 |



\*Please refer to inside back page of this brochure for vehicle loading example. \*Maximum load with braked trailer. \*Curb Mass for chassis variants without optional tray. \*Please refer to the vehicle load calculator on the inside back page of this brochure.

| Chassis*       1870       1802       209       3096       5083       - <th><math display="block">\frac{1}{100000^{\circ}}</math> <math display="block">\frac{1}{10000^{\circ}}</math> <math display="block">\frac{1}{1000</math></th> <th><math display="block">\frac{1}{10000}</math> <math display="block">\frac{1}{100000}</math> <math display="block">\frac{1}{100000}</math> <math display="block">\frac{1}{1000000}</math> <math display="block">\frac{1}{10000000000000000000000000000000000</math></th> <th>Single Cab exterior dimensions (mm)</th> <th></th> <th>A B</th> <th>с</th> <th>D</th> <th>E</th> <th>F</th> <th>G</th> <th>н</th> <th>I</th> | $\frac{1}{100000^{\circ}}$ $\frac{1}{10000^{\circ}}$ $\frac{1}{1000$   | $\frac{1}{10000}$ $\frac{1}{100000}$ $\frac{1}{100000}$ $\frac{1}{1000000}$ $\frac{1}{10000000000000000000000000000000000$  | Single Cab exterior dimensions (mm) |    | A B      | с   | D     | E    | F   | G    | н    | I    |
|---|--|---|-------------------------------------|----|----------|-----|-------|------|-----|------|------|------|
| $\frac{1}{1} \int_{A}^{A} \frac{1}{1} \int_{B}^{A} \frac{1}{1} \int_$  | $\frac{1}{1} \int_{A} \frac{1}{2} \int_{B} $   | $\frac{1}{1} \int_{A}^{A} \frac{1}{2} \int_{B}^{A} \frac{1}{2} \int_{B}^{A} \frac{1}{1795} \int_{B}^{A} \frac{1}{15} \int_{B}^{A} $   | Chassis#                            | 18 | 370 1812 | 215 | 3096  | 5103 | -   | -    | _    | -    |
| $\begin{array}{c c c c c c c c c c c c c c c c c c c $  | $\begin{array}{cccccccccccccccccccccccccccccccccccc$   | $\begin{array}{c ccccccccccccccccccccccccccccccccccc$   |                                     |    |          |     |       |      |     |      |      |      |
| Pickup  1874 1795 215 3096 5361 466 1795 1122 153<br>$ \int_{A} \int_{A} \int_{B} \int_$  | Pickup       1874       1795       215       3096       5361       466       1795       1122       1534 $d_{0}$  | Pickup = 1874 1795 215 3096 5361 466 1795 1122 1534 112 154 112 154 112 154 112 154 112 154 112 154 112 154 112 154 112 154 112 154 112 154 112 154 112 154 112 154 112 155 1154 1154   | Space Cab exterior dimensions (mm)  |    | A B      | с   | D     | E    | F   | G    | н    | I    |
| $\frac{1}{1} \underbrace{\int_{A} \frac{1}{2} \frac{1}$   | $\frac{1}{1000}$   | $\frac{1}{1} \underbrace{\int_{A} \frac{1}{2} \frac{1}$ |                                     |    |          |     |       |      |     |      |      |      |
| $\frac{1}{1} \underbrace{\int_{A}^{D} \frac{1}{1}}_{A} \frac{1}{1} \underbrace{\int_{B}^{D} \frac{1}{1}}_{B} \underbrace{\int_{B}^{D} \frac{1}$   | $\frac{1}{1} \underbrace{ \begin{array}{c} \begin{array}{c} \\ \\ \\ \end{array} \end{array}}_{A} \\ \hline \\ \hline \\ \hline \\ \\ \hline \\ \\ \hline \\ \hline \\ \\ \hline \\ \hline \\ \\ \hline \\ \\ \hline \\ \hline \\ \\ \hline \\ \hline \\ \hline \\ \\ \hline \\ \hline \\ \\ \hline \hline \\ \hline \\ \hline \\ \hline \\ \hline \\ \hline \hline \\ \hline \hline \\ \hline \hline \\ \hline \\ \hline \\ \hline \hline \hline \hline \\ \hline \hline \hline \hline \\ \hline \hline \hline \hline \hline \\ \hline \hline \hline \hline \hline \\ \hline \hline \hline \hline \hline \hline \\ \hline \hline \hline \hline \hline \hline \hline \hline \\ \hline \hline$ | $\frac{1}{1} \underbrace{ \begin{array}{c} 1\\ 1\\ 1\\ 1\\ 1\\ 1\\ 1\\ 1\\ 1\\ 1\\ 1\\ 1\\ 1\\ $  | Pickup                              | 18 | 374 1795 | 215 | 3096  | 5361 | 466 | 1795 | 1122 | 1534 |
| Chassis*       1870       1795       215       3096       5083       - <td>Chassis*       1870       1795       215       3096       5083       -<td>Chassis*       1870       1795       215       3096       5083       -<td></td><td></td><td></td><td></td><td>L</td><td></td><td></td><td></td><td>G</td><td>Ξ</td></td></td>  | Chassis*       1870       1795       215       3096       5083       - <td>Chassis*       1870       1795       215       3096       5083       -<td></td><td></td><td></td><td></td><td>L</td><td></td><td></td><td></td><td>G</td><td>Ξ</td></td>  | Chassis*       1870       1795       215       3096       5083       - <td></td> <td></td> <td></td> <td></td> <td>L</td> <td></td> <td></td> <td></td> <td>G</td> <td>Ξ</td>   |                                     |    |          |     | L     |      |     |      | G    | Ξ    |
| Pickup<br>1872* 1800* 215 3096 5361* 466 1484 1122 153  | Pickup<br>1872* 1800* 215 3096 5361* 466 1484 1122 1534  | Pickup 1872* 1800* 215 3096 5361* 466 1484 1122 1534  | Crew Cab exterior dimensions (mm)   |    | A B      | с   | D     | E    | F   | G    | н    | I    |
|   |  |   |                                     |    |          |     |       |      |     |      |      |      |
|   |  |   |                                     |    | D        | 215 | μ<br> |      |     | 1404 |      | 84   |

## Vehicle dimensions

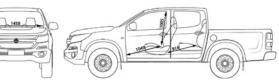
| А | body width       | F | tray height            |
|---|------------------|---|------------------------|
| В | height           | G | tray length            |
| С | ground clearance | Н | tray width btw. arches |

D wheelbase

E length

e I tray width

| Interior<br>dimensions<br>(mm) | Front<br>Headroom | Rear<br>Headroom | Front<br>Legroom | Rear<br>Legroom | Front<br>Shoulder<br>Room | Rear<br>Shoulder<br>Room |
|--------------------------------|-------------------|------------------|------------------|-----------------|---------------------------|--------------------------|
| Single Cab                     | 1005              | -                | 1045             | -               | 1447                      | -                        |
| Space Cab                      | 1005              | 947              | 1045             | 675             | 1447                      | 1481                     |
| Crew Cab                       | 1005              | 973              | 1045             | 856             | 1447                      | 1472                     |



0

\*LTZ Measurement shown. #All measurements exclude tray.

## Colour and trim



Jet Black Cloth - LS/LT



Jet Black Cloth – LTZ Space Cab & 4x2



Certain colours may not be available from time to time. Variations between colours shown and actual paint colours/interior trim colours may occur due to the printing process. Actual vehicle colours may appear different under certain light conditions. Trim patterns are not to scale. Indicative only. Customers are encouraged to contact their Holden Dealer for current colour availability.

Interior Trim

Jet Black Cloth

Jet Black Cloth

Jet Black Cloth

Jet Black Cloth

seat trim

Jet Black Leather-appointed

Jet Black Leather-appointed seat trim

with Z71 Embroidered Front Headrests

Orange Crush

.

•

.

.

Exterior Colour

Red

lte

0

. .

.

.

•

Whit

÷

Abso

Model

LS / LT

LTZ

4X4

LS / LT

LTZ (Space Cab)

LTZ (Crew Cab)

Z71

ral Black

ъ

.

: Shado

Dark

Blue

é

õ

• •

Nirate Silver

• •

. . .

. . .

.

Jet Black Leather-appointed – Z71 & LTZ 4x4 Crew Cab



Dark Shadow



Absolute Red









Nitrate Silver

Power Blue





Orange Crush

# Capacity example

| Vehicle Load Example – Towin  | g   | Example 1<br>Light Towing 1000 kg Trailer | Example 2<br>Heavy Towing 3500 kg Trailer |
|-------------------------------|---|---|---|
| Vehicle:                      |   | 2.8L 4x4 LS Space Cab Chassis Auto        | 2.8L 4x2 LTZ Crew Cab Pickup Auto         |
| Gross Combined Mass (GCM):    |   | 6000 kg                                   | 6000 kg                                   |
| less                          | (Total Trailer Mass less Tow Ball Load)   |   |   |
| Trailer Axle Load:            |   | 900 kg                                    | 3150 kg                                   |
| =Total                        | (NOTE: This value must not exceed the GVM of 3150 kg.<br>If this value is greater you must use the applicable GVM<br>to continue calculating the Colorado's remaining load capacity). | 3150 kg                                   | 2850 kg                                   |
| less:                         |   |   |   |
| Curb Mass:                    | (refer to weights table in brochure)  | 1856 kg                                   | 2036 kg                                   |
| less:                         |   |   |   |
| Tow Ball Load:                | (refer to towing section of owner's handbook)   | 100 kg                                    | 350 kg                                    |
| less:                         |   |   |   |
| All Occupants:                |   | 160 kg                                    | 160 kg                                    |
| less:                         |   |   |   |
| Mass of any optional accessor | ries (if fitted to vehicle)   |   |   |
| Tow Bar Package:              |   | 34^ kg                                    | 30^ kg                                    |
| Canopy:                       |   |   | 58 kg                                     |
| Fitted Body/Tray:             |   | 135 kg                                    |   |
| Other:                        |   |   |   |
| Other:                        |   |   |   |
| = Remaining Load Capacity*:   |   | 865 kg                                    | 216 kg                                    |

To calculate the payload capacity, visit https://www.holden.com.au/cars/colorado/payload-calculator

\* This figure is the maximum load your vehicle is permitted to carry without exceeding its GVM/GCM rating. The load must be appropriately distributed and the maximum allowable front and rear axle load limits must not be exceeded. # Speak to your Holden Dealer for more information on recommended body lengths. ^Two different tow bar masses shown; one for pickup box and one for cab chassis models

## Holden Complete Care

It's called Complete Care because you shouldn't have to worry about a thing for the next few years when you buy your new car.

#### 3 YEARS FREE CERTIFIED SERVICE

Complete Care includes 3 years Free Certified Service which is performed by trained Certified Holden technicians, using only genuine parts. Giving you complete peace of mind.

#### GENUINE ACCESSORIES & PARTS

You should only want the best for your new car, and that's what you'll get with Holden Genuine Accessories and Parts. All our accessories and parts have been designed and engineered specifically for your vehicle, and are available exclusively at Holden Dealers.

#### **3 YEAR FACTORY WARRANTY**

From the day your vehicle is registered you can drive the road ahead to its fullest knowing your new Holden is backed by our 3 year/100,000km warranty. It comes as standard with every new Holden, and approved and Genuine Accessories and Parts are covered too.

There's nothing more exciting that buying a new car. Together with our nationwide network of 56 Certified Service Centres, we provide a complete after sales programme to make sure you not only feel good about your new Holden now, but also in years to come.



With 3 Year/100,000km Free Certified Scheduled Service, we ensure you are always getting the best out of your Holden.



Enjoy peace of mind with our 3 year/100,000km factory Warranty.



We'll be there when you need us the most with 24/7 Roadside Assistance.



With Holden Financial Services, getting into a new car is quick, simple and easy.



We've got NZ covered with over 56 Certified Service Centres nationwide.

To find out more go to holden.co.nz/owning

Complete Care. It's our promise to you.



Front cover: Colorado Z71 shown in Orange Crush with Holden Genuine Accessories fitted. Rear cover: Colorado LTZ Crew Cab Pickup shown in Absolute Red with Holden Genuine Accessories fitted. A word about this brochure are scomprehensive and factual as possible However, since the time of printing some of the information you'll find here may have been updated Also, some of the equipment shown or described through this brochure may have been changed and/or is available at extra cost. Further, Holden New Zealand Ltd (Holden), reserves the right to make changes at any time without notice, in prices, colours, materials, equipment and models. Your Holden Dealer has details, and before ordering, you should ask them to bring you up to date. No Holden Dealer or other person is authorised or permitted to give or make any statement, assertion or undertaking in relation to the quality, performance characteristics, descriptions, or fitness for any purpose of any Holden product which is at variance with any written statement, assertion or undertaking on any of these subjects given or made by Holden in the published Holden has authorised Dealers in many parts of New Zealand for the scale of service parts and the provision of service to owners of Holden's products. Every endeavour is made to ensure that such Dealers carry adequate stocks of service parts on state and parts of the scale of service parts on state that mate the conducts are subject to the conditions set out in all which handbooks. Detains also available of any specific location or at any particular time. Express warranties offer of holden products results et to the conditions set out in all which handbooks. Detains also available of any specific location or at any particular time. Express warranties offer of holden process to in all which handbooks. Detains also available of any specific location or at any particular time. Express warranties offer of holden process to in all which handbooks. Detains also available of any specific location or at any particular

4.4

GMZ0061V2389

LOLORANO

COLORADO